

Email Authentication for Penetration Testers

29.12.2019, 36c3 Andrew Konstantinov, andrejs@cert.lv

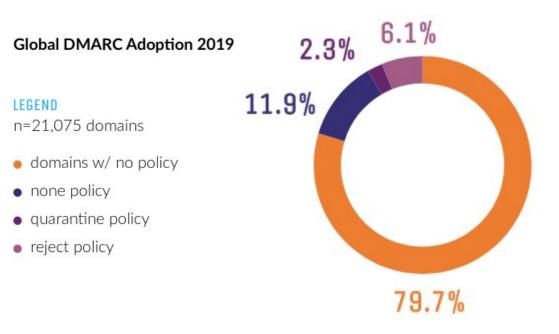
Who am I?

- Andrew, andrejs@cert.lv
 - 679A C8D4 A391 6736 D558 07C1 D3D9 0B7C 666A EDCD
- Currently work for: cert.lv
- Previously worked at:



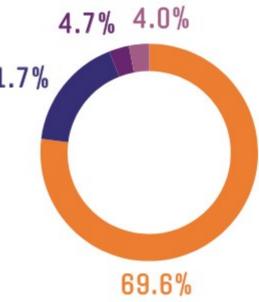


Why pentesters should care?





reject policy



Source: "Global DMARC Adoption 2019" by 250ok

Contents

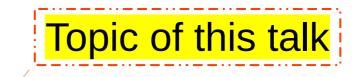
1) Intro to SMTP 2) Basic spoofing 3) SPF 4) DKIM 5) DMARC 6) Unauthenticated relays

Who is this talk for?

- Penetration testers / Red teamers
- Sysadmins / Mail admins
- Newbies willing to learn about email

Email threat landscape

- Insufficient account authentication (passwords & more)
- Webmail (usual web app risks)
- Phishing / Spearphishing / BEC
 - Attacks relying on user error



- Attacks w/o any user-visible signs of tampering
- Vulnerability assessment (missed patches & configuration errors)
- DoS (incl. spam)

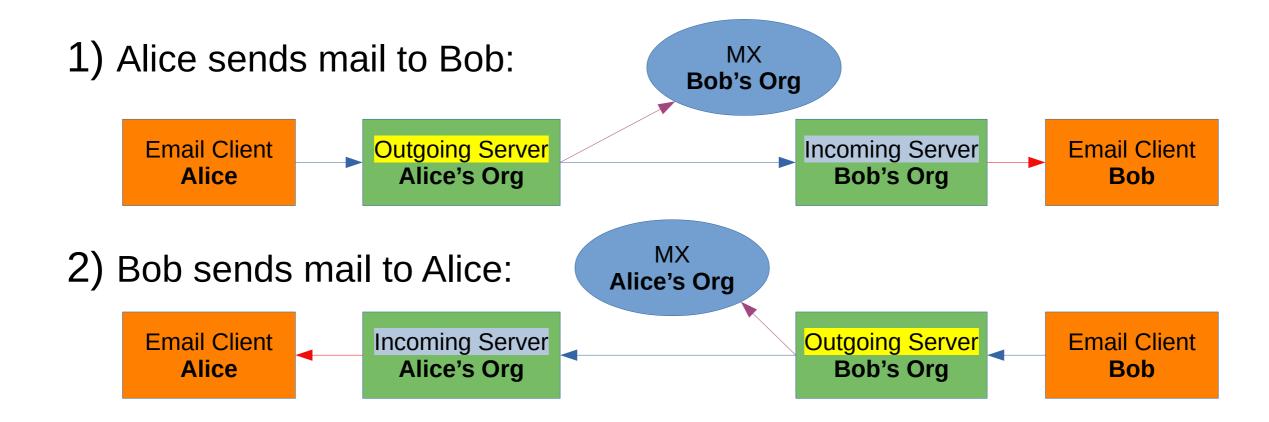
A little (poorly kept) secret

- (Availability && Reliability) >>> Security
- Support costs easier to quantify than risk
- Backwards compatibility >>> Innovation



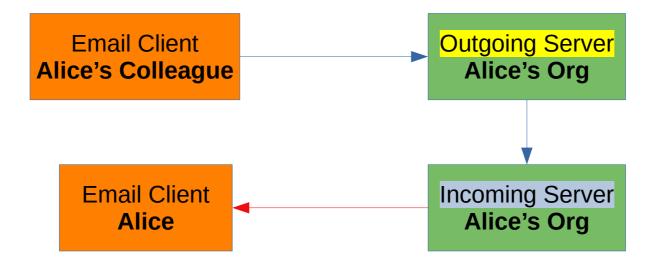
Intro to SMTP

Normal data flow



Normal data flow

3) Alice receives mail from her colleague:



An example of SMTP conversation



Envelope-Sender vs From

Email as seen by me:





Email as seen by email admins:

From: relatives

RFC 5322 (3.6.2) defines following Originator headers:

- From:
 - Max 1 header, may contain multiple addresses
- Sender:
 - Max 1 header, may contain one address
- Reply-To:
 - Max 1 header, may contain multiple addresses

In practice:

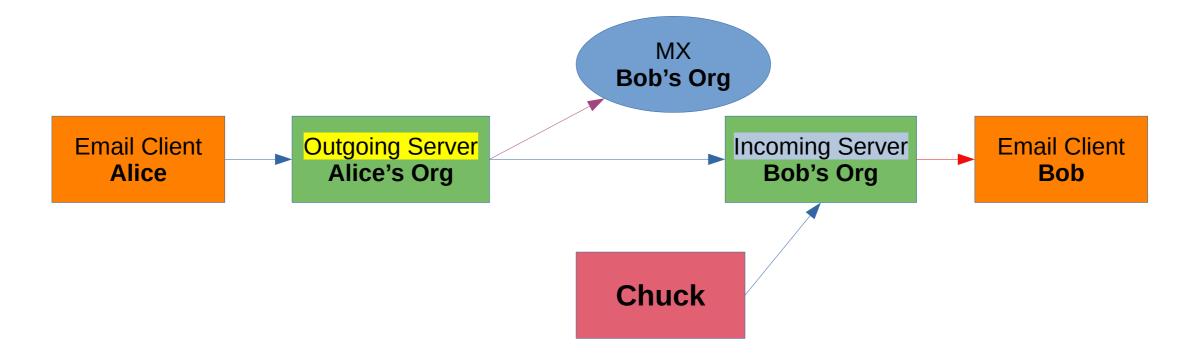
- Messages with malformed headers still likely to be delivered (best effort)
- If more than 1 header present, typically the 1st one takes priority
- Resent-From: and Resent-Sender: have similar semantics
- Headers displayed to user are implementation-dependent
- None of the Originator headers are actually required



Basic spoofing

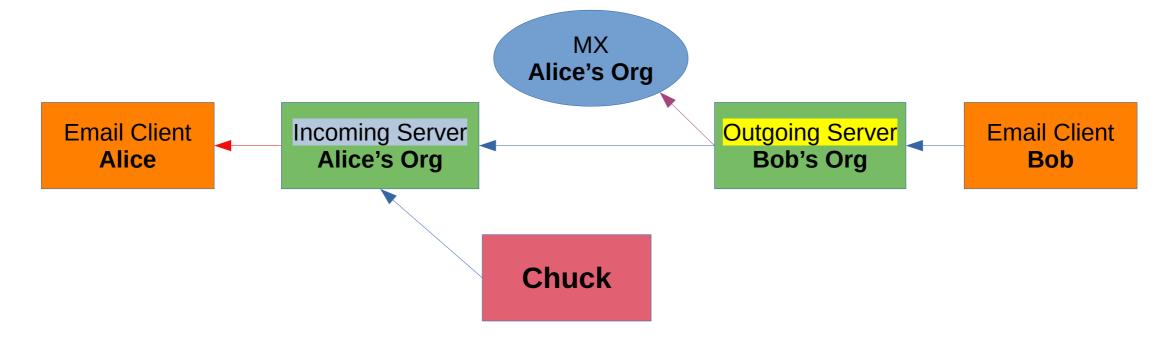
Data flow in spoofing attacks

1) Chuck sends mail to Bob, impersonating Alice



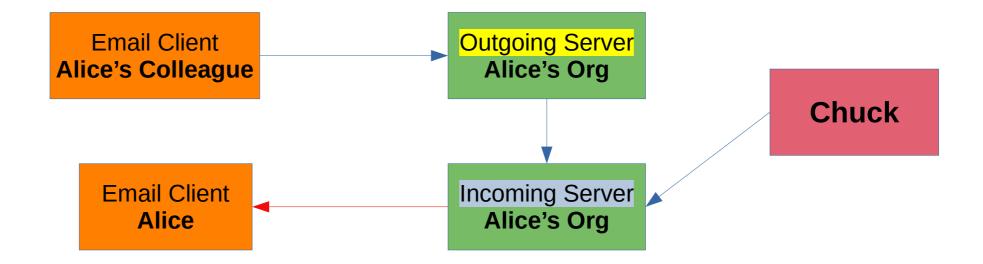
Data flow in spoofing attacks

2) Chuck sends mail to Alice, impersonating Bob



Data flow in spoofing attacks

3) Chuck sends mail to Alice, impersonating her coworker



You've been hacked! (or have you?)

From pimp@parkdalehookers.ca1

Subject pimp@parkdalehookers.ca is hacked

To markmark <pimp@parkdalehookers.ca>\$\$

Hello!

My nickname in darknet is prasad90. I hacked this mailbox more than six months ago, through it I infected your operating system with a virus (trojan) created by me and have been monitoring you for a long time.

So, your password from pimp@parkdalehookers.ca is markmark

Even if you changed the password after that - it does not matter, my virus intercepted all the caching data on your computer and automatically saved access for me.

I have access to all your accounts, social networks, email, browsing history. Accordingly, I have the data of all your contacts, files from your computer, photos and videos.

I was most struck by the intimate content sites that you occasionally visit. You have a very wild imagination, I tell you!

During your pastime and entertainment there, I took screenshot through the camera of your device, synchronizing with what you are watching. Oh my god! You are so funny and excited!

I think that you do not want all your contacts to get these files, right? If you are of the same opinion, then I think that \$816 is quite a fair price to destroy the dirt I created.

Send the above amount on my BTC wallet (bitcoin): 1FHPbKHcSx9CaXJzDpLoXG733ipQ77UNx9 As soon as the above amount is received, I guarantee that the data will be deleted, I do not need it.

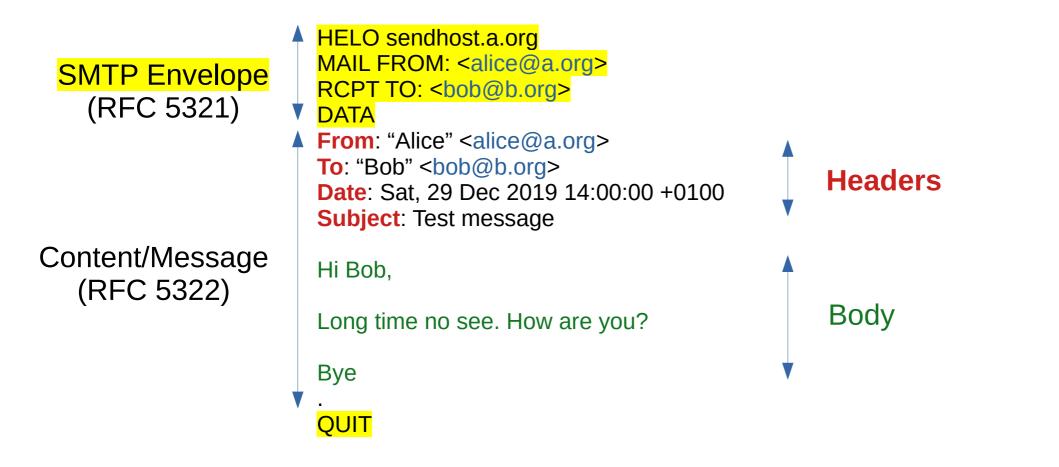
Otherwise, these files and history of visiting sites will get all your contacts from your device. Also, I'll send to everyone your contact access to your email and access logs, I have carefully saved it!

Since reading this letter you have 48 hours! After your reading this message, I'll receive an automatic notification that you have seen the letter.

I hope I taught you a good lesson. Do not be so nonchalant, please visit only to proven resources, and don't enter your passwords anywhere! Good luck!

- 1) Change password if still in use
- 2) Identify hacked service (HavelBeenPwned, Firefox Monitor)
- 3) Stop reusing passwords & Start using password manager
- 4) Enable MFA
- 5) Ask your email admin to implement anti-spoofing

A spoofed SMTP conversation



Ad-hoc protection mechanisms

Limited efficacy against spoofing:

- Check sender's existence through SMTP callback
- Check that hostname in HELO/EHLO matches sender IP
 - Resolve hostname
 - Make reverse DNS lookup (PTR record) for sender IP

Not effective at all, but need to take in account

- Reputation of sender IP (DNS blacklists)
- Greylisting

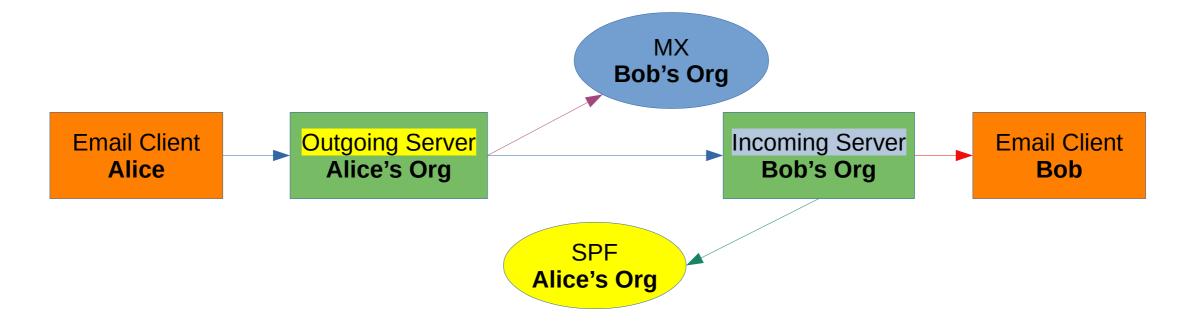


Intro to SPF

Sender Policy Framework (SPF)

Mirrors MX records

Envelope-Sender limits hosts that are allowed to send mail





Example: v=spf1 ip4:234.123.61.237 -all

Common mechanisms:

- IP4 / IP6
- A
 - Resolve DNS entry (a:smtp.alice.tld)
 - Without listing a DNS entry, resolves domain part after @ (typically points to the web server)
- MX
 - Resolve incoming mail servers (mx:alice.tld)
- ALL
- INCLUDE

Qualifiers

- + (PASS)
 - The default one, rarely used explicitly
- - (FAIL)
 - Usually used with "-ALL"
- ~ (SOFTFAIL)
 - Testing, mail should not rejected if matches here



- v=spf1 a a:smtp.alice.tld -all
- v=spf1 include:_spf.google.com -all

Usage of SPF globally

- ~75% of 100k
- ~55% of 1m
- Majority uses SOFTFAIL
- Source: https://trends.builtwith.com/mx/SPF
- Note:
 - Not all websites might have mails (those should have "v=spf1 -all")
 - Impossible to calculate how many incoming servers check it



Spoofing mails protected by SPF

~ALL

E.g. recommended record for G Suite:

- "v=spf1 include:_spf.google.com ~all"

Why SOFTFAIL is popular:

- Bugs in configuration/implementation
- "-ALL" breaks naïve forwarding, mailing lists
- "~ALL" enough for delivery to major hosters (mass effect)

A tricky case of "include"

Example:

- "v=spf1 include:spf.protection.outlook.com -all"

Quote from RFC:

In hindsight, the name "include" was poorly chosen. Only the evaluated result of the referenced SPF record is used, rather than literally including the mechanisms of the referenced record in the first. For example, evaluating a "-all" directive in the referenced record does not terminate the overall processing and does not necessarily result in an overall "fail". (Better names for this mechanism would have been "if-match", "on-match", etc.)

Wrong usage:

- No "-ALL" in the top record (default is "?ALL" which makes result NEUTRAL)
- "~ALL" in the top, "-ALL" in subrecord

Too many rules in SPF record

Example:

- v=spf1 ip4:1.2.3.4/24 a a:my-hosting.tld mx ptr -all

Causes:

- Admins not being sure how SPF works
- Truly messy architecture

There is generally no need to include MX

Including web server in designated senders – huge attack surface

SPF flaws: insufficient granularity

- IP indicated by SPF might contain multiple services
- Even if mail is the only service multiple domains
- Exploiting any of them (SSRF will do) leads to SPF PASS
- Shared hosting:
 - Attackers can exploit the oldest website
 - Pentesters can simply purchase hosting on the same server

SPF flaws: checking wrong identifier

- Fatal design flaw!
- Only Envelope-Sender is protected
- End user typically does not see Envelope-Sender
- From: header (displayed by email client) not protected
- Behavior fixed by DMARC, but majority SPF installations do not have DMARC configured



Intro to DKIM

DomainKeys Identified Mail (DMARC)

- More granular than SPF (protects individual domains)
- Uses cryptography:
 - Message body & some headers are signed using published key
 - Signed != encrypted
- Example:
 - DKIM-Signature: v=1; a=rsa-sha256; c=relaxed/relaxed; d=booking.com; s=bk; t=1577295829; bh=803ssAXjsAtCuH6Ci0pl5ICm7+FBSwSnY3aNmyPl8zw=; h=Content-Type:MIME-Version:Date:From:Sender:Subject:To:Reply-To:Message-Id:From; b=Rf9WnJrdSo8QIsjpZ1pam6Z/7ohUU4tIhzdoQA4cJPBsuHI/752SxtbTqbmOw4stxzJ1Q6twsiX3Kx997YPtaLL rDD5DYkkpjgyUQz1oXfcvegEIr6YN1vkLaxfjNfIM4RjJuNHIvOGTDuAEmVEv1Hxuu9gEXXOHnP53aKdYLSg=

 bk._domainkey.booking.com
247 INTXT "v=DKIM1; k=rsa; p=MIGfMA0GCSqGSIb3DQEBAQUAA4GNADCBiQKBgQDmNb2UJoFyoB6HkYMSwDZABbPNbefVDUzSFIN odSkpv4kvHckpNM4OA+CpeAm0cFN8pyK65s1FVchYSjPJFrFcaHBIcmMMFrB0HFHP5mHWETagw062LpIB E8gfNCfcZ3D3i35KOoetbEdD9IDVLIaF0iYGU7f+J0MK3DD1rAIwewIDAQAB"

DKIM usage

Sender:

- 1) Generate public / private key
- 2) Publishes public key in DNS

3) Uses private key to sign messages (at an outgoing server) Recipient:

4) Queries public key from TXT record

5) Verifies signature

DKIM usage stats

- Unknown
- Custom selectors impossible to enumerate passively
- DNS servers following RFC closely:
 - Check existance of _domainkeys.alice.tld subtree
 - Not all DNS servers conform to RFC
 - Existance of the subtree != correct usage of DKIM



Spoofing mails protected by DKIM

Major flaw of DKIM

- Selectors unknown in advance
- Impossible to check whether there should have been signature if it has been stripped
- Modifying existing DKIM hard/impossible, but removing the header altogether is trivial
- Behavior fixed by DMARC!

Untrusted domain selector

RFC does not require domain selector to match any part of Originator's address

DKIM-Signature: v=1; a=rsa-sha256; c=relaxed/relaxed; d= 20150623.gappssmtp.com; s=20150623; h=mime-version:from:date:message-id:subject:to; bh=qBfFnP07HvG2c6s6W0F3dYU5nody6LVEUAXxFVYUE1k=; b=nfEg28b98gZ2lYPALU8yR/gxWBpw6vRho349JSAGggBSw/ lxZMEqh3G+y0ZA7PKNNdAZj6v7q9TthhW+EHIC02CA+YAc BT50IW7MmcKgN82eqgxq7ad/TdEr3rYS9KLe7Mhy4UCS c5hSMPAN2aTL1urwKZaUMX8Ng4mnImmRTdsF/3njm20Ko FeDm9PAgzEzhL939D0kJcqx3fwF35KobS7DYLi5Pd+fp+ 5AoBdUjBTNvnYNHlWku1Prbo7uSoa/0cbbTDA80+vqCh aoXQr9RtcDrxme2/Yqplzqp2v09MeNW1R16851c7mio ZlrjplH29q3rHZXRJpSmrkQnlWoKQ==

Best practice:

Envelope-Sender == From: == DKIM domain selector

But attackers are not limited by best practices!

Modifying DKIM

- Modifying headers:
 - Adding new headers
 - Overwriting existing ones by adding additional copy to the top
 - Breaks RFC, but email clients typically will still parse message and display 1^{st} from the top
 - DKIM validates listed headers from bottom
 - Protection mentioned in DKIM RFC "oversigning"
- Modifying message body:
 - Existing body could be hidden through header modifications
 - Body could be replaced with a new one if DKIM header uses "body length" ("I=") parameter
 - "body length" is meant for mailing lists that might add some text at the bottom
 - Add new MIME content through modifying Content-Type && append new MIME block to the body

Source: "Breaking DKIM - on Purpose and by Chance", by Steffen Ullrich



Intro to DMARC

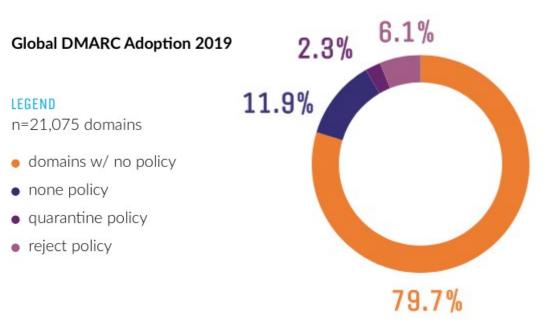
Domain Message Authentication Reporting & Conformance

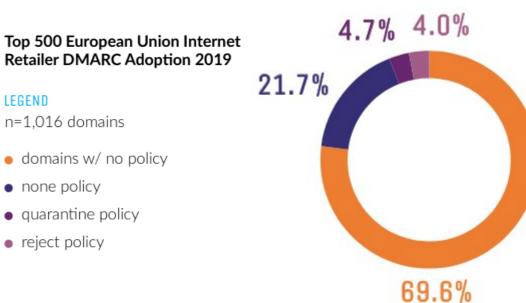
- Reporting:
 - Potentially could be used to understand remote configuration
 - Rarely implemented & enabled in the wild (currently)
- Conformance:
 - Requires either SPF or DKIM to be passed for delivery
 - Makes SPF check From: header

Examples

- Minimal example:
 - "v=DMARC1; p=reject"
- More tags are available that deal with:
 - Reporting
 - Alignment
- Possible policy values:
 - None
 - Quarantine
 - Reject

Usage statistics (should be 100%)





Source: "Global DMARC Adoption 2019" by 250ok



Spoofing mails protected by DMARC

Critical look at modifications

- DKIM + DMARC (no SPF) fixes the major DKIM problem
 - Header / Body modifications should still be addressed
 - In many cases leaving SPF out is not practical
- SPF + DMARC fixes alignment, but does not protect from:
 - Misconfiguration (SOFTFAIL, too much granularity)
 - Not enough granularity
- SPF + DKIM + DMARC as strong/weak as SPF + DMARC



Recap SPF, DKIM, DMARC

Recap

		Significance	Ease of implementation Sender side	Ease of implementation Recipient side
No support in MS Exchange	SPF	Limit outgoing email to designated IPs	Easy (DNS only)	Moderate (software support)
	DKIM	Sign each mail with per-domain key(s)	Hard (software support, key management)	Moderate (software support)
	DMARC	Fixes major flaws in SPF & DKIM	Easy (DNS only)	Moderate (software support)

DKIM + DMARC (no SPF) – provides the best protection, but only if recipient supports both of them

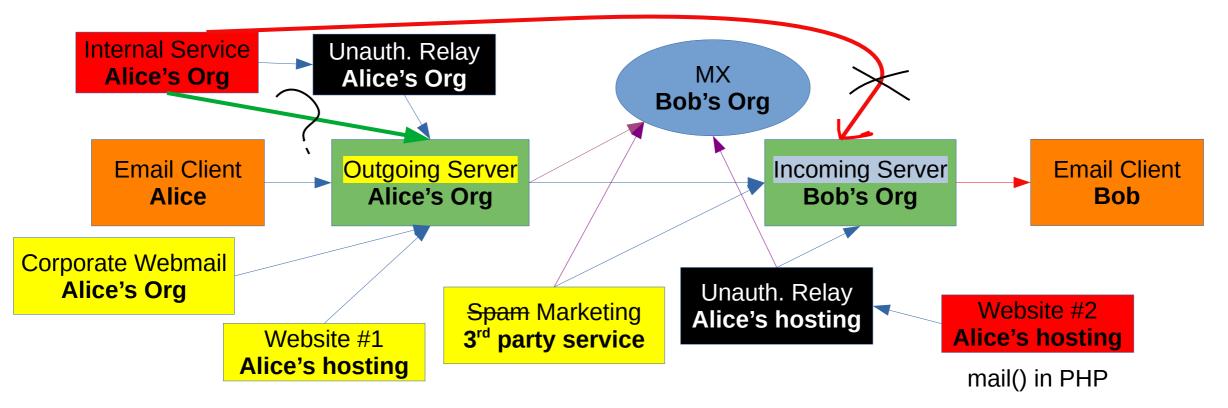
Notes on testing

- All three scenarios should be tested:
 - Forging spoofed emails supposedly coming from Alice
 - Sending spoofed emails to Alice that impersonate Bob
 - Assume that Bob's org has the best possible SPF, DKIM and DMARC
 - Sending spoofed emails to Alice from her coworkers
- Possible additional hardening for incoming mails:
 - Centrally maintained addressbooks
 - Whitelists enforced on the server



Unauthenticated relays

Realistic email architecture



- Unless open relay, exploiting requires chaining
- But maybe not

Identifying relays

- From SPF records
- From headers
- Typical sources:
 - Web forms (might be multiple)
 - Mass mails, ads, marketing
 - Outgoing servers
 - ISP

Exploiting relays

- Easy mode:
 - Open relays
 - ISP
 - Shared hosting
- Requires chaining:
 - Web
 - IP based ACL (e.g. accept any mail from LAN)



Conclusion

Takeaways

- DMARC
 - should always be present
 - if absent spoofing almost certainly possible
- DKIM long-term best option
 - SPF + DKIM + DMARC your best bet is bypassing SPF
 - DKIM + DMARC look for header vulns or unauth relays
- SPF most popular currently
 - Weakest link in SPF + DKIM + DMARC scenario
 - Best bet insufficient granularity
- Check incoming configuration as well

Thank you!

https://www.cert.lv/ andrejs@cert.lv 679A C8D4 A391 6736 D558 07C1 D3D9 0B7C 666A EDCD